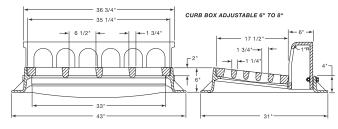
## R-3292

## **Combination Inlet Frame, Grate, Curb Box**

## **Heavy Duty**







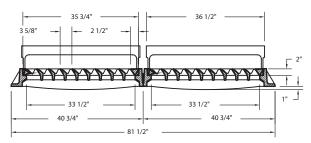
CATALOG NUMBER	GRATE TYPE	SQ. FT. OPEN	WEIR PERIMETER LINEAL FEET
R-3292	С	1.6	5.8

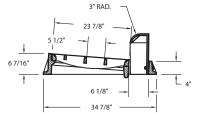
Available with mountable grated or solid curb plate in place of curb box.

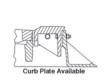
#### R-3293-2

# **Double Unit Frame, Grate, Curb Box**

## **Heavy Duty**







NEW

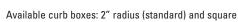
CATALOG NUMBER	GRATE TYPE	SQ. FT. OPEN	WEIR PERIMETER LINEAL FEET
R-3293-2	L	6.2	10.0
R-3293-2	С	4.4	10.0
R-3293-2	R	5.4	10.0

Standard Grate (shown): Type L

Also available with grate Type C or Type R-diagonal.







Enviro-curb boxes available, see p. 129.

For single unit refer to R-3246-AL and R-3246-A. Order R-3246-ALP for curb plate.

